

North/East Texas District Delegate Handbook:

Part 2 - Local Church Profiles

(Reflects information & payments submitted by July 2, 2024)

A Place of Hope


Organized: CTM 2020

PASTOR Keven Wentworth Start Date: 08/20

CHURCH PHONE 937-672-0119 CHURCH ADDRESS 15066 Rutledge Ln. Forney, TX 75126

CHURCH WEBSITE

CHURCH MAILING ADDRESS 15066 Rutledge Ln. Forney, TX, 75126



WEF 112% P&B 103% EDU 103% DIST 102%

TOTAL AVERAGE WORSHIP
ATTENDANCE

0

NEW NAZARENES

0

AVERAGE NDI ATTENDANCE

0

CHURCH INCOME

\$4,350.00

Please tell us how your church is now - or plans to bless your community by reaching out beyond the walls of your church: how are you interacting with your community?

A Place of Hope is a church plant in Forney TX reaching out to make hope filled, obedient, passionate, and engaging followers of Christ. A Place of Hope Church went on hiatus in May 2023 due to church facility issues. The Church hopes to return to service soon.

Reporting Year	Membership	Total Average Worship Attendance	Baptisms	WEF Paid	P&B Paid	Edu / SNU Paid	District Mission	Shares Paid
2024	2	0	0	248	93	93	226	Υ

Athens

Organized: 1978

PASTOR John Micheal Cash Start Date: 08/10

WEF

CHURCH PHONE (903) 675-1415 CHURCH ADDRESS 509 ROBBINS RD

CHURCH WEBSITE www.athenstxnaz.org

CHURCH MAILING ADDRESS PO Box 787 Athens TX 75751



100%

TOTAL AVERAGE WORSHIP

103%

P&B

73

ATTENDANCE

NEW NAZARENES

10

AVERAGE NDI ATTENDANCE

100%

DIST

44

CHURCH INCOME

\$19,653.00

Please tell us how your church is now - or plans to bless your community by reaching out beyond the walls of your church: how are you interacting with your community?

100%

EDU

First I'd like to give thanks and praise to our Lord Jesus for being with our Church again this year. He is so good and has provided us with the means to continue the operation of our outreach ministries established here in Athens Texas. Although we have seen some of our saints go to Him and we have had several families move to different cities across Texas and other states, and the loss of financial support, we have had exactly what we needed to maintain these ministries and even begin to support a local ministry for pregnant women to encourage them to go through with their before and after care of their child. God is so good! At the end of April we have seen an increase of 5 new members and another family join our Church. As I said: God is good. As we enter the summer months we will find ourselves making some improvements and updates to our Church and Parsonage and surrounding property. We pray for Gods continuing providence and protection as we engage in these activities as we continue to be the Church in our community. We ask for the Districts prayers and thought as we do so. Please remember: We are not like other businesses as long as we remember to be about His business. We love you all and pray for your Churches too! Always go with God, and we will see you on the Kingdom Road. Amen

Reporting Year	Membership	Total Average Worship Attendance	Baptisms	WEF Paid	P&B Paid	Edu / SNU Paid	District Mission	Shares Paid
2024	46	73	6	1060	419	419	1023	Υ

Bonham Community Organized: 1907 PASTOR CHURCH ADDRESS CHURCH MAILING Tony Whitehead 347 FM273 Bonham, TX 75418 ADDRESS Start Date: PO Box 442 Bonham, TX 75418 CHURCH WEBSITE CHURCH PHONE (228) 563-0423 78% 0% 78% EDU 78% WEF P&B DIST TOTAL AVERAGE WORSHIP NEW NAZARENES AVERAGE NDI ATTENDANCE CHURCH INCOME ATTENDANCE 2 17 \$33,600.00

Please tell us how your church is now - or plans to bless your community by reaching out beyond the walls of your church: how are you interacting with your community?

20

Bonham Community continues to bless the youth (and many adult women) through our Faith & Formals ministry, which provides dresses at no cost for prom and other formal events. We have also worked hard to ministry to our local 4-6 grade school and donated a gaga ball pit and two "buddy benches" to their new playground. The students absolutely love it!!! We look forward with excitement to what God has for the future.

Reporting Year	Membership	Total Average Worship Attendance	Baptisms	WEF Paid	P&B Paid	Edu / SNU Paid	District Mission	Shares Paid
2024	32	20	0	0	585	585	1428	N

Bruton Terrace

Organized: 1949

PASTOR Marlene James Start Date: 05/12

CHURCH PHONE (214) 388-6787

WEF

CHURCH ADDRESS 8851 Bruton Rd. Dallas, TX 75217

CHURCH WEBSITE www.btcnchurch.com

CHURCH MAILING ADDRESS PO BOX 170608 Dallas, TX 75217



118%

TOTAL AVERAGE WORSHIP

122%

P&B

attendance
111

NEW NAZARENES

1

AVERAGE NDI ATTENDANCE

117%

DIST

56

CHURCH INCOME

\$84,661.00

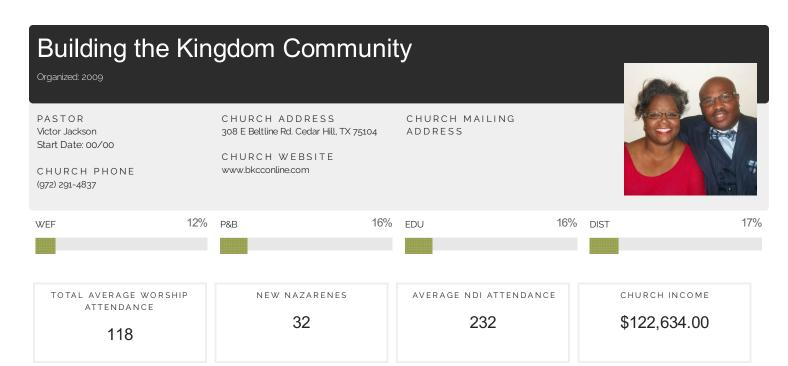
Please tell us how your church is now - or plans to bless your community by reaching out beyond the walls of your church: how are you interacting with your community?

117%

EDU

Bruton Terrace is moving forward as we reach our community for the Lord. We intentionally work hard to represent Christ in our community so that others may see Christ living in us. We continue to seek ways to help those in the community. We have partnered with churches, organizations in and around our community. We are serving on the MAB with two local hospitals. We currently have a Hispanic Church worshiping in our facility. We have opened our gym to allow a space for a community basketball team to practice. We continue to distribute groceries. We are grateful for each person that the Lord allow to cross our path that we can help in way of prayer, food, funds, encouragement, etc. We do our best to follow the Lord's plan for His Church as we direct others to His Great Kingdom. We strive each day to become more like Jesus as we allow the Holy Spirit to transform us into who He desires us to be. TGBTG!

Reporting Year	Membership	Total Average Worship Attendance	Baptisms	WEF Paid	P&B Paid	Edu / SNU Paid	District Mission	Shares Paid
2024	228	111	1	5327	2093	2093	5115	Υ



Please tell us how your church is now - or plans to bless your community by reaching out beyond the walls of your church: how are you interacting with your community?

No report received at time of Handbook publication.

Reporting Year	Membership	Total Average Worship Attendance	Baptisms	WEF Paid	P&B Paid	Edu / SNU Paid	District Mission	Shares Paid
2024	372	118	32	812	474	474	1159	N

Carrollton

Organized: 1958

PASTOR Sean O'Connor Start Date: 00/00

(469) 678-0238

WEF

CHURCH PHONE

CHURCH ADDRESS 1529 E. Hebron Pkwy Carrollton, TX

ADDRESS

75010


P&B

119%

CHURCH WEBSITE

cnaz.org

CHURCH MAILING



111%

TOTAL AVERAGE WORSHIP ATTENDANCE

70

NEW NAZARENES

5

AVERAGE NDI ATTENDANCE

81

CHURCH INCOME

112% DIST

\$223,651.00

Please tell us how your church is now - or plans to bless your community by reaching out beyond the walls of your church: how are you interacting with your community?

119% EDU

No report received at time of Handbook publication.

Reporting Year	Membership	Total Average Worship Attendance	Baptisms	WEF Paid	P&B Paid	Edu / SNU Paid	District Mission	Shares Paid
2024	277	70	1	13531	5537	5217	12641	Υ

Casa de Oracion Organized: 1983 PASTOR

PASTOR Hermes Cayalo Cossio Start Date: 5/15

CHURCH PHONE (214) 609-8442 CHURCH ADDRESS 907 Epenard St. Dallas Tx 75211

CHURCH WEBSITE

CHURCH MAILING ADDRESS





TOTAL AVERAGE WORSHIP
ATTENDANCE

77

NEW NAZARENES

1

AVERAGE NDI ATTENDANCE

77

CHURCH INCOME

\$91,445.00

Please tell us how your church is now - or plans to bless your community by reaching out beyond the walls of your church: how are you interacting with your community?

"Casa de Oración" has taken a step of faith and missionary outreach. We serve our extended community, in Sabinas Mexico, with monthly contributions and volunteers from the brothers, to support 33 children registered in the project that we have called "Blessed to Bless." This is a program (of basic needs assistance) of the future Church of the Nazarene "V.I.D.A" in Sabinas. This missionary work is entrusted by the Local Board to Rev. Juana Quiroga and the missionary team of our church. We thank God for his provisions and for his faithfulness to reach other places with the Good News of Jesus Christ.

Reporting Year	Membership	Total Average Worship Attendance	Baptisms	WEF Paid	P&B Paid	Edu / SNU Paid	District Mission	Shares Paid
2024	81	77	0	3976	1499	1499	3663	Ν

Commerce Bread of Life

Organized: 1992

PASTOR David Lay Start Date: 04/15

CHURCH PHONE (903) 886-1515 CHURCH ADDRESS 301 St. Hwy 224 Commerce, TX 75428

CHURCH WEBSITE www.commercenazarene.org

CHURCH MAILING ADDRESS PO BOX 1302 Commerce, TX 75428



WEF 97% P&B 33% EDU 33% DIST 33%

TOTAL AVERAGE WORSHIP ATTENDANCE

29

NEW NAZARENES

3

AVERAGE NDI ATTENDANCE

25

CHURCH INCOME

\$55,952.00

Please tell us how your church is now - or plans to bless your community by reaching out beyond the walls of your church: how are you interacting with your community?

We are firmly committed to helping in our community. This past year, we were able to assist 3,271 families in need of food assistance. We also stationed ourselves at the Bois d'Ark Bash, an annual celebration in Commerce in September. The theme of our table was, "How Can I Pray for you Today?" While there we were able to pray with individuals and families that were in attendance. The gospel was presented during the prayer and we had several come back later to tell us that their need(s) had been met.

Reporting Year	Membership	Total Average Worship Attendance	Baptisms	WEF Paid	P&B Paid	Edu / SNU Paid	District Mission	Shares Paid
2024	15	29	1	2833	397	397	971	Ν

Cornerstone Community

100%

P&B

Organized: 1908


PASTOR Ronald (Ron) Hight Start Date: 08/06

WEF

CHURCH PHONE (903) 455-6422 CHURCH ADDRESS 3133 HWY 34 S

CHURCH WEBSITE www.cccotn.com

CHURCH MAILING ADDRESS



0%

TOTAL AVERAGE WORSHIP
ATTENDANCE

35

NEW NAZARENES

0

AVERAGE NDI ATTENDANCE

0%

DIST

15

CHURCH INCOME

\$65,754.00

Please tell us how your church is now - or plans to bless your community by reaching out beyond the walls of your church: how are you interacting with your community?

100%

EDU

Over the last several years we have joined other churches in the Greenville area to be the hands and feet of Jesus to our community during the first week of June. We will continue being part of this ministry opportunity. We also have a new community being developed a few blocks away from our facilities so we are looking into starting a Mother's Day Out program or a daycare. Currently seeking God's leading and direction while developing a business plan.

Reporting Year	Membership	Total Average Worship Attendance	Baptisms	WEF Paid	P&B Paid	Edu / SNU Paid	District Mission	Shares Paid
2024	117	35	0	3355	1373	0	0	Ν

Dallas First

Organized: 1902

PASTOR Larry Williams Start Date: 06/15

CHURCH PHONE

(972) 223-8300

WEF

CHURCH ADDRESS 825 N. Cockrell Hill Rd DeSoto, Texas

75115

P&B

100%

CHURCH WEBSITE www.dallasfirst.org

CHURCH MAILING ADDRESS

22%

TOTAL AVERAGE WORSHIP

102

ATTENDANCE

NEW NAZARENES

1

AVERAGE NDI ATTENDANCE

75

CHURCH INCOME

100% DIST

\$292,358.00

Please tell us how your church is now - or plans to bless your community by reaching out beyond the walls of your church: how are you interacting with your community?

100%

EDU

Dallas First continues to seek opportunities of involvement in our community. A Neighbor Prayer group continues to meet monthly, to pray for the local school district and city. This group is comprised of different faiths, nationalities, church affiliations, and prayer styles--all coming together with a common purpose and goal. Another weekly prayer times is Thursday mornings in the prayer chapel. We have opened our building to local piano teachers for recital times, and home school collation choir concert. Also opened our building for a community funeral and wedding, and work with the local funeral home to serve families. We have an active Missions ministry, supporting a local ministry focused on rescuing women from being trafficked. Dallas First also supports a robust prison ministry led by a member, initially focused on those serving a life sentence--now providing "hygiene kits". of soap, toothpaste, non-spray deodorant, serving approx. 1000 inmates. We are invited to pray at school board meetings, and city council meeting, as well as throughout the community.

Reporting Year	Membership	Total Average Worship Attendance	Baptisms	WEF Paid	P&B Paid	Edu / SNU Paid	District Mission	Shares Paid
2024	455	102	2	14963	6121	6121	3353	Ν

Dallas Primera Organized: 1981 PASTOR CHURCH ADDRESS CHURCH MAILING Felix Vargas 4609 Terry St Dallas, TX 75223 ADDRESS Start Date: 12/20 CHURCH WEBSITE CHURCH PHONE 70% 41% EDU 41% DIST 42% P&B WEF AVERAGE NDI ATTENDANCE TOTAL AVERAGE WORSHIP NEW NAZARENES CHURCH INCOME ATTENDANCE \$122,137.00 13 62 52

Please tell us how your church is now - or plans to bless your community by reaching out beyond the walls of your church: how are you interacting with your community?

No report received at time of Handbook publication.

Reporting Year	Membership	Total Average Worship Attendance	Baptisms	WEF Paid	P&B Paid	Edu / SNU Paid	District Mission	Shares Paid
2024	59	52	12	4571	1114	1114	2722	N

Denison First

Organized: 1910

PASTOR Daniel Turner Start Date: 11/21

CHURCH PHONE (903) 465-4250

CHURCH ADDRESS 2710 W. Crawford St. Denison, TX 75020

CHURCH WEBSITE www.GodsLove4u.org

CHURCH MAILING ADDRESS PO BOX 1006 Denison, TX 75021



100%

100% WEF

EDU

TOTAL AVERAGE WORSHIP ATTENDANCE

105%

P&B

50

NEW NAZARENES

0

AVERAGE NDI ATTENDANCE

41

CHURCH INCOME

100% DIST

\$129,399.00

Please tell us how your church is now - or plans to bless your community by reaching out beyond the walls of your church: how are you interacting with your community?

Our mission statement of "Being Christ's Ambassadors to Our World" continues to guide our ministries within the Texoma region. We have focused our efforts and attention on two primary fronts. First are those business leaders and entrepreneurs within the community who are seeking to model Christlike leadership in their companies and corporations. And then also, conduct business in a manner which will glorify and honor God. Secondly, we continue to focus on welfare and well-being of single working mothers within our community. Operating mostly behind the scenes and in conjunction with the local utility companies we provide assistance to those mom's doing their best to tend to the needs of their family, yet struggling to make ends meet due to unforeseen circumstances. While these single mom's are unaware to the entity, they realize that God is the One who is watching over them and providing for them. This is intentional living and serving outside the walls as "Christ's ambassadors".

Reporting Year	Membership	Total Average Worship Attendance	Baptisms	WEF Paid	P&B Paid	Edu / SNU Paid	District Mission	Shares Paid
2024	49	50	1	6966	2693	2693	6582	Υ

Duncanville Trinity

100%

P&B

Organized: 1939

PASTOR Wayne Putman Start Date: 11/17

WEF

CHURCH PHONE 4698109849 CHURCH ADDRESS 611 N. Cedar Ridge Dr., Duncanville, TX,

CHURCH WEBSITE duncanvilletrinity.com

CHURCH MAILING ADDRESS

62%

TOTAL AVERAGE WORSHIP
ATTENDANCE

204

NEW NAZARENES

42

AVERAGE NDI ATTENDANCE

62%

DIST

225

CHURCH INCOME

\$267,806.00

Please tell us how your church is now - or plans to bless your community by reaching out beyond the walls of your church: how are you interacting with your community?

104%

EDU

We have a Cub Scouts troupe that has met at Trinity for the past two years, mostly led by people from Trinity, including the Scout Masters, Tim and Lori Calkins. Many families from outside our church have participated. We have an after-school food program for all Duncanville High School students. The program offers a hot meal and drink every day school is in session. Over 200 students have participated this year. We have quarterly Movie Nights. We invite many people from the community to join us. Seven of our after-school food program students joined us for our last movie night! We have an Open Mic on the first Saturday of each month where we invite musicians to share their talents and everyone to enjoy! We serve a free meal to kick things off. A lot of fun and great music is shared! Our weekly Friday Teen Night draws students from around the community. The teens have a blast and hear God's Word too!

Reporting Year	Membership	Total Average Worship Attendance	Baptisms	WEF Paid	P&B Paid	Edu / SNU Paid	District Mission	Shares Paid
2024	561	204	24	13911	5928	3551	8681	Ν

Faith Community (Atlanta)

Organized: 1937

PASTOR Curtis Coombs Start Date: 6/22

CHURCH PHONE (903) 796-3390 CHURCH ADDRESS 104 N. LOUISE ST. ATLANTA, TX 75551

CHURCH WEBSITE faithcommunitynaz.com

CHURCH MAILING ADDRESS PO Box 1103 Atlanta, TX 75551



WEF 128% P&B 140% EDU 116% DIST 116%

TOTAL AVERAGE WORSHIP
ATTENDANCE

121

NEW NAZARENES

3

AVERAGE NDI ATTENDANCE

74

CHURCH INCOME

\$234,923.00

Please tell us how your church is now - or plans to bless your community by reaching out beyond the walls of your church: how are you interacting with your community?

We are focusing on fulfilling the command of Jesus to make disciples. Following Him, Becoming like Him. Doing as He did.

Reporting Year	Membership	Total Average Worship Attendance	Baptisms	WEF Paid	P&B Paid	Edu / SNU Paid	District Mission	Shares Paid
2024	170	121	2	15292	6872	5686	13897	Υ

Faith Fellowship

Organized: 1939

PASTOR Norita Sieffert Start Date: 02/21

CHURCH PHONE (972) 563-8048 CHURCH ADDRESS 1104 Griffith Ave, Terrell Texas 75160

CHURCH WEBSITE www.terrellnazarene.org

CHURCH MAILING ADDRESS



WEF 122% P&B 108% EDU 108% DIST 108%

TOTAL AVERAGE WORSHIP
ATTENDANCE

31

NEW NAZARENES

4

AVERAGE NDI ATTENDANCE

21

CHURCH INCOME

\$122,501.00

Please tell us how your church is now - or plans to bless your community by reaching out beyond the walls of your church: how are you interacting with your community?

We have three ways we are blessing our community: First, we spend each Monday visiting various businesses to get to know them and begin what we hope are long-term relationships where the gospel message and discipleship can occur. Second, we go to the nearby apartments once a quarter and hold a barbeque to bless our neighbors. Third, we pay the monthly rent for our local homeless/home-insecure ministry - we provide food weekly, we attend their events and we pray for them as a Church body. Always we are praying for our local leaders, police, fire, schools and other ministries in Terrell.

Reporting Year	Membership	Total Average Worship Attendance	Baptisms	WEF Paid	P&B Paid	Edu / SNU Paid	District Mission	Shares Paid
2024	30	31	0	7580	2767	2767	6762	Υ

Fuente de Agua Viva

Organized: 2018

PASTOR Rev. Dr. Ubaldo Salazar-Jara Start Date: 09/18

CHURCH PHONE (903) 754-6562 CHURCH ADDRESS 2400 W. Grand Ave Marshall, TX 75670

CHURCH WEBSITE

CHURCH MAILING ADDRESS



WEF 100% P&B 115% EDU 115% DIST 114%

TOTAL AVERAGE WORSHIP
ATTENDANCE

3

NEW NAZARENES

0

AVERAGE NDI ATTENDANCE

3

CHURCH INCOME

\$3,905.00

Please tell us how your church is now - or plans to bless your community by reaching out beyond the walls of your church: how are you interacting with your community?

Este año ha sido un tiempo donde hemos visto obrar la gracia de Dios, en Marshall hemos desarrollado nuestros estudios biblicos en casa. Los dias domingos lideramos una clase de escuela dominical en español en la Iglesia de Longview , donde hemos visto el crecimeirto del grupo, logrando tener 12 asistentes, con un promedio de 7 o 8 personas por semana. Gracias a Dios por la oportunidad de guiar apersonas al reino de Dios, hemos visto nacer de nuevo a dos personas y otros reconciliarse con el Señor, tenemos en preparacion cuatro personas para su bautismo. Oramos al Señor para que nos abra puertas y oportunidades para aperturar nuevos minsiterios hispanos en esta area del distrito. Alabanzas a nuestro Dios por su misericordia.

Reporting Year	Membership	Total Average Worship Attendance	Baptisms	WEF Paid	P&B Paid	Edu / SNU Paid	District Mission	Shares Paid
2024	4	3	0	205	96	96	234	Υ

Gilmer

Organized: 1950

PASTOR Chance Henson Start Date: 03/19

CHURCH PHONE (903) 734-3375 CHURCH ADDRESS 3295 Hwy 155 S, Gilmer. TX 75645

CHURCH WEBSITE Gilmernaz.com, gilmernazarene.com CHURCH MAILING ADDRESS PO Box 1356 Gilmer, TX 75644



WEF 100% P&B 101% EDU 101% DIST 90%

TOTAL AVERAGE WORSHIP ATTENDANCE

50

NEW NAZARENES

0

AVERAGE NDI ATTENDANCE

40

CHURCH INCOME

\$100,067.00

Please tell us how your church is now - or plans to bless your community by reaching out beyond the walls of your church: how are you interacting with your community?

This year we changed the focus of our church. For the 2024/25 church year we are dedicated to being a house of prayer. Monday through Friday we have a prayer walk around the parking lot at our church with prayer requests from our congregation and the community written on note cards. We pick up a card and pray over it as we walk. After a lap, we get a new card. We are working on planning events downtown during festivals where we will have prayer booths and hand out water.

Reporting Year	Membership	Total Average Worship Attendance	Baptisms	WEF Paid	P&B Paid	Edu / SNU Paid	District Mission	Shares Paid
2024	97	50	0	5146	2137	2137	4668	N

Gladewater

Organized: 1932

PASTOR Charlie Ashby Start Date: 08/20

CHURCH PHONE (903) 845-4425 CHURCH ADDRESS 401 W. Upshur Ave. Gladewater

CHURCH WEBSITE https://GladewaterNaz.com

CHURCH MAILING ADDRESS



WEF 100% P&B 100% EDU 100% DIST 100%

TOTAL AVERAGE WORSHIP
ATTENDANCE

66

NEW NAZARENES

5

AVERAGE NDI ATTENDANCE

54

CHURCH INCOME

\$128,181.00

Please tell us how your church is now - or plans to bless your community by reaching out beyond the walls of your church: how are you interacting with your community?

Currently, our church provides clothes and soup to our community at least once a month. Recently, Gladewater ISD voted to transition to a 4-day school week beginning in the 24-25 school year. We are planning to partner with other churches and community leaders to assist parents and students on Mondays (the day students are home). Recently, several homeschoolers have begun attending our church. We are planning to offer our facilities for them to be able to meet in the 24-25 school year. Another church member and I drive a school bus for Gladewater ISD. We also assist in our community's low-income programs (The Manna House) by providing volunteers. Several pastors, including myself, meet with the GISD superintendent regularly to brainstorm ideas on how we can help students and families. God is moving in Gladewater, and we are excited about what He is doing!

Reporting Year	Membership	Total Average Worship Attendance	Baptisms	WEF Paid	P&B Paid	Edu / SNU Paid	District Mission	Shares Paid
2024	185	66	6	6468	2655	2655	6488	Υ

Grace Pointe Community

Organized: 1952

PASTOR Jerry Wilson Start Date: 11/91

WEF

CHURCH PHONE 972-886-8523 CHURCH ADDRESS 105 Martin Dr, Wylie, TX, 75098-4846

CHURCH WEBSITE gracepointewylie.com

P&B

CHURCH MAILING ADDRESS



0%

TOTAL AVERAGE WORSHIP

attendance 16

NEW NAZARENES

0

AVERAGE NDI ATTENDANCE

16

CHURCH INCOME

DIST

\$14,881.00

Please tell us how your church is now - or plans to bless your community by reaching out beyond the walls of your church: how are you interacting with your community?

0%

EDU

One of the emphases in our church this year was how Jesus could "guard" your heart and mind. As this relates to discipleship, it is spending time with God each and every day, knowing that He is with you, and having a profound sense of His presence. In a day when we can have anxious thoughts and many ideas competing for our focus, we are reminded that we need not fear, because the Lord cares, he watches over us and he is with us – "guarding" us, prayer Is powerful, worry can't change anything and peace Is found in a person, not circumstances. Finally we have these words from Philippians 4, "Do not be anxious about anything, but in every situation, by prayer and petition, with thanksgiving, present your requests to God. And the peace of God, which transcends all understanding, will guard your hearts and your minds in Christ Jesus."

Reporting Year	Membership	Total Average Worship Attendance	Baptisms	WEF Paid	P&B Paid	Edu / SNU Paid	District Mission	Shares Paid
2024	168	16	1	0	0	0	0	Ν

Grand Saline

Organized: 1910


PASTOR Jeremy Talley Start Date: 04/21

WEF

CHURCH PHONE (903) 962-3314 CHURCH ADDRESS 400 w. Garland st.

CHURCH WEBSITE

CHURCH MAILING ADDRESS



TOTAL AVERAGE WORSHIP

100%

P&B

27

NEW NAZARENES

0

AVERAGE NDI ATTENDANCE

0%

34

CHURCH INCOME

\$34,720.00

Please tell us how your church is now - or plans to bless your community by reaching out beyond the walls of your church: how are you interacting with your community?

100% EDU

GSN has continued to be involved with the Church Under the Bridge ministry (now the Park) and will continue to do so. Further, GSN has plans for ministry outreach through the Ministerial Alliance program within the local community. In addition, we are excited to soon be a part of the East Texas food bank mobile pantry that will be set up at the football stadium every fourth Friday, and is partnered with the local Methodist church. GSN has, and always will, done a great job of making itself known throughout the community through participation of local events, such as festival, National Night Out, Trunk 'r Treat, Christmas parades, and other opportunities. The hope and desire for this next coming year is to be more involved in the local schools. I look forward to how God opens doors in this area.

Reporting Year	Membership	Total Average Worship Attendance	Baptisms	WEF Paid	P&B Paid	Edu / SNU Paid	District Mission	Shares Paid
2024	120	27	2	1778	728	0	0	Ν

Gun Barrel City First

Organized: 1988

PASTOR Ed Schuaer Start Date: 06/96

CHURCH ADDRESS 150 Mabelle Ln. Gun Barrel City, TX 75156 ADDRESS

CHURCH WEBSITE

CHURCH MAILING



CHURCH PHONE (903) 887-6820

158% 120% EDU 120% DIST 121% WEF P&B

TOTAL AVERAGE WORSHIP ATTENDANCE

35

NEW NAZARENES

0

AVERAGE NDI ATTENDANCE

33

CHURCH INCOME

\$60,117.00

Please tell us how your church is now - or plans to bless your community by reaching out beyond the walls of your church: how are you interacting with your community?

A year of blessings from our Father. People moving in and out of the area. Being in a transit area here at the lake has its challenges. God is giving us opportunities to reach out to our your people who are hurting emotionally and spiritually. Little is much when God is in it. We are excited about the opportunities that are opening up before us. God is Good!

Reporting Year	Membership	Total Average Worship Attendance	Baptisms	WEF Paid	P&B Paid	Edu / SNU Paid	District Mission	Shares Paid
2024	80	35	2	4710	1477	1477	3614	Υ

Henderson

Organized: 1936


PASTOR Chad Townsley Start Date: 04/17

WEF

CHURCH PHONE (903) 657-4362 CHURCH ADDRESS 906 W. Main Henderson, TX 75652

CHURCH WEBSITE www.hendersonnaz.org

CHURCH MAILING ADDRESS PO Box 367 Henderson TX 75653



TOTAL AVERAGE WORSHIP
ATTENDANCE

102%

P&B

89

NEW NAZARENES

9

AVERAGE NDI ATTENDANCE

52

CHURCH INCOME

107% DIST

\$125,140.00

Please tell us how your church is now - or plans to bless your community by reaching out beyond the walls of your church: how are you interacting with your community?

107%

EDU

This past year, we have sought to bless our community and share the hope of Christ through community outreach initiatives such as our neighborhood Fall Festival, 5th Sunday Service projects, and by encouraging and equipping our people to love your actual neighbor - to pour love into the people that God has placed next door to you. God is good, and we've seen His hand at work in His church over the past several months. This year, our aim is to move beyond superficial gestures and find ways to have more meaningful engagement with people in our community. We are planning some neighborhood cookouts and activities that will help us have meaningful, bridge-building conversations... getting to know our neighbor's hopes and dreams as well as their struggles. We believe that ministries that will truly bless our community will grow from these conversations. We're working to shift our focus from gathering (how many, how much) to sending (how far the reach, how deep the impact).

Reporting Year	Membership	Total Average Worship Attendance	Baptisms	WEF Paid	P&B Paid	Edu / SNU Paid	District Mission	Shares Paid
2024	169	89	4	6600	2835	2835	6968	Υ

Heritage

Organized: 1914

PASTOR Kevin O'Brien Start Date: 09/18

CHURCH PHONE (903) 893-2643 CHURCH ADDRESS 601 S. FM 1417 Sherman, TX 75092

CHURCH WEBSITE www.heritagenazarene.com

CHURCH MAILING ADDRESS



WEF 100% P&B 100% EDU 100% DIST 100%

TOTAL AVERAGE WORSHIP
ATTENDANCE

213

NEW NAZARENES

9

AVERAGE NDI ATTENDANCE

60

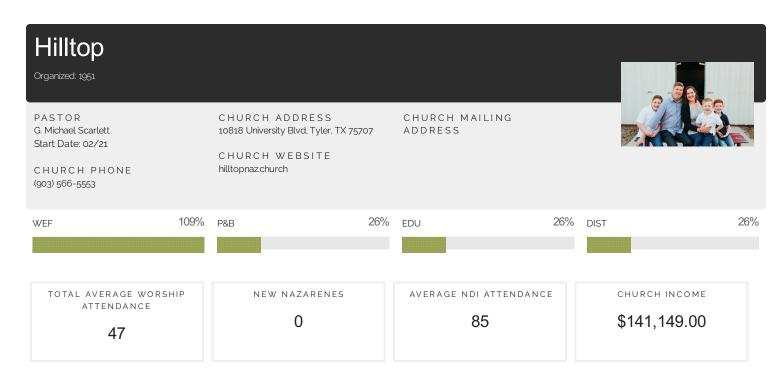
CHURCH INCOME

\$151,135.00

Please tell us how your church is now - or plans to bless your community by reaching out beyond the walls of your church: how are you interacting with your community?

No report received at time of Handbook publication.

Reporting Year	Membership	Total Average Worship Attendance	Baptisms	WEF Paid	P&B Paid	Edu / SNU Paid	District Mission	Shares Paid
2024	105	213	7	7826	3210	3210	7850	Υ



Please tell us how your church is now - or plans to bless your community by reaching out beyond the walls of your church: how are you interacting with your community?

We continue the ministry of our Blessing Bags that we give to the unhoused/homeless in our community. We support the work of PATH, an organization of Tyler that serves the economically challenged and struggling families with finacial assistance, as well as groceries. We also promote and are involved in the the ministry with the unhoused/homeless through what was formerly referred to as the Church Dnder the Bridge. Due to city enforcement closing off the space under the bridge, we have moved over to the nearby historic City Park. We are looking into partnering with a church right across the street to help us with logistics and indoor space during inclement weather.

Reporting Year	Membership	Total Average Worship Attendance	Baptisms	WEF Paid	P&B Paid	Edu / SNU Paid	District Mission	Shares Paid
2024	312	47	1	8007	788	788	1925	Ν

Irving First

Organized: 1937

PASTOR Oscar Alvarado Start Date: 4/23

WEF

CHURCH PHONE (972) 259-7505 CHURCH ADDRESS 1725 N MacArthur Blvd. Irving, TX 75061

CHURCH WEBSITE www.irvingfirstnaz.org

0%

P&B

CHURCH MAILING ADDRESS



TOTAL AVERAGE WORSHIP

29

NEW NAZARENES

2

AVERAGE NDI ATTENDANCE

29

CHURCH INCOME

DIST

0%

\$1,853.00

Please tell us how your church is now - or plans to bless your community by reaching out beyond the walls of your church: how are you interacting with your community?

0%

EDU

I personally don't have a previous status of the church, I only have bits and pieces of an unpleasant story; I truly don't believe in hearsay stories, so I rather observe and pray; so this year became more of a get to know the congregation as well as getting them to know my wife and me. Dr. Keven and Irving First Church board have entrusted me with this leadership and I am privileged and blessed to say the least; we started to build up the spirit with Joshua 1 about not Standing still and looking back, but to move forward as the work is not finished, learning to stand in the gap for the lost and stand firm and strong for what the Lord has blessed us with; recognizing God in everything we do, This group will survive and thrive to become what the Lord meant it to be in this community, we are progressing toward the goal to WIN souls, and discipling them to grow and mature with God's grace.

Reporting Year	Membership	Total Average Worship Attendance	Baptisms	WEF Paid	P&B Paid	Edu / SNU Paid	District Mission	Shares Paid
2024	23	29	2	0	0	0	0	Ν

Jacksonville First

Organized: 1939

PASTOR Thomas Moore Start Date: 07/09

CHURCH PHONE 903-586-8027

WEF

CHURCH ADDRESS 1709 Beaumont St, Jacksonville, TX,

CHURCH WEBSITE jacksonvillenaz.org

CHURCH MAILING ADDRESS P.O. Box 8366, Jacksonville, TX, 75766-8366

114%

TOTAL AVERAGE WORSHIP
ATTENDANCE

28

NEW NAZARENES

0

AVERAGE NDI ATTENDANCE

17

CHURCH INCOME

114% DIST

\$62,611.00

Please tell us how your church is now - or plans to bless your community by reaching out beyond the walls of your church: how are you interacting with your community?

114% EDU

We support HOPE ministries which ministers to those in need.

100% P&B

Reporting Year	Membership	Total Average Worship Attendance	Baptisms	WEF Paid	P&B Paid	Edu / SNU Paid	District Mission	Shares Paid
2024	50	28	0	3210	1500	1500	3666	Υ

Journey Community


Organized: 1924

PASTOR Jonathan Odom Start Date: 01/18

CHURCH PHONE (469) 399-0559 CHURCH ADDRESS 9999 Ferguson Rd. Dallas, TX 75228

CHURCH WEBSITE www.journeydallas.org

CHURCH MAILING ADDRESS



WEF 100% P&B 102% EDU 102% DIST 105%

TOTAL AVERAGE WORSHIP
ATTENDANCE

47

NEW NAZARENES

1

AVERAGE NDI ATTENDANCE

45

CHURCH INCOME

\$61,001.00

Please tell us how your church is now - or plans to bless your community by reaching out beyond the walls of your church: how are you interacting with your community?

Journey measures success in terms of obedience to the Holy Spirit. We actively seek partnerships in our community where we are able to be good neighbors. We have a steady and ongoing relationship with a local elementary school, we care for a refugee family in our neighborhood, and we have a weekly prayer gathering for our neighborhood. All of these and more are opportunities for our church to be responsive to the Holy Spirit as God leads us beyond the walls of our building and into our community.

Reporting Year	Membership	Total Average Worship Attendance	Baptisms	WEF Paid	P&B Paid	Edu / SNU Paid	District Mission	Shares Paid
2024	137	47	0	3181	1334	1334	3355	Υ

Kilgore

Organized: 1935

PASTOR Ashley Hord Start Date: 06/21

CHURCH PHONE (903) 984-2144 CHURCH ADDRESS 309 E. Sabine, Kilgore, TX 75662

CHURCH WEBSITE kilgorenazarene.com

CHURCH MAILING ADDRESS PO Box 1207, Kilgore, TX 75663



WEF 104% P&B 108% EDU 108% DIST 108%

TOTAL AVERAGE WORSHIP
ATTENDANCE

90

NEW NAZARENES

2

AVERAGE NDI ATTENDANCE

53

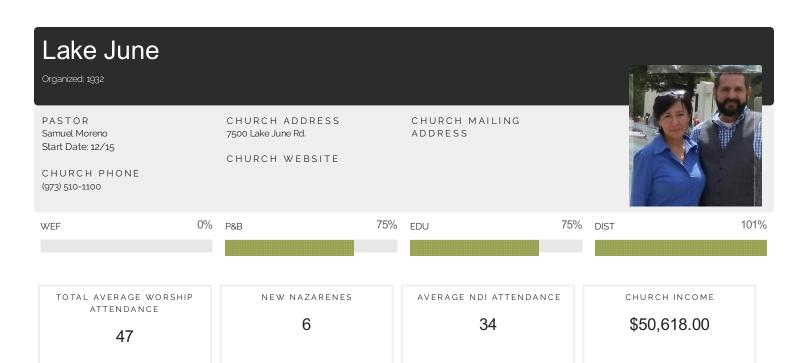
CHURCH INCOME

\$121,198.00

Please tell us how your church is now - or plans to bless your community by reaching out beyond the walls of your church: how are you interacting with your community?

Over a year ago, our eleven-year-old daughter Hannah took initiative to start a God's Girls Club. She takes the elementary girls before Sunday School and does a devotion and craft with them. To raise money for craft supplies the girls have a breakfast snack once a month for donation. In our Tuesday morning men's group we have focused on reaching our neighbors and friends for Christ. We pray for the people we are trying to reach and share testimonies of our interactions with them. Since January, we have begun a mission team where we are focusing on our visitors and also have talked about people we are trying to reach for the Lord. God has brought some new young families into the church and we have ministered the gospel to them and are guiding them through a new believer's Sunday School class. We collectively picks up kids for Wednesday night Kids Club. God is moving in the life of our church. People have been saved and are being discipled. We praise the Lord God!

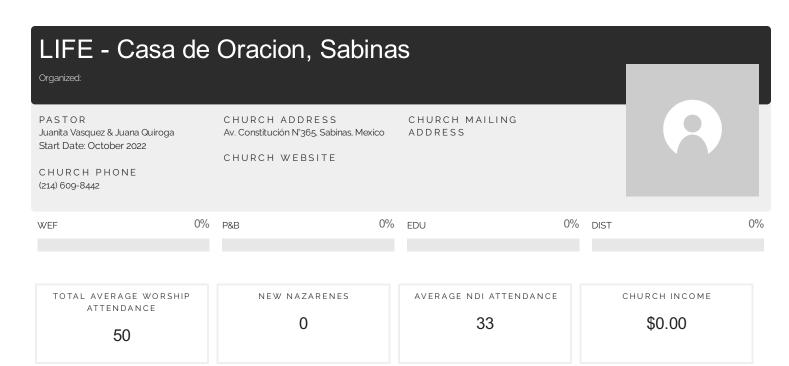
Reporting Year	Membership	Total Average Worship Attendance	Baptisms	WEF Paid	P&B Paid	Edu / SNU Paid	District Mission	Shares Paid
2024	57	90	3	6423	2728	2728	6667	Υ



Please tell us how your church is now - or plans to bless your community by reaching out beyond the walls of your church: how are you interacting with your community?

No report received at time of Handbook publication.

Reporting Year	Membership	Total Average Worship Attendance	Baptisms	WEF Paid	P&B Paid	Edu / SNU Paid	District Mission	Shares Paid
2024	48	47	3	0	850	850	2777	N



Please tell us how your church is now - or plans to bless your community by reaching out beyond the walls of your church: how are you interacting with your community?

The N/E TX District to inform you about a new Parent Affiliated Congregation (PAC) church plant in Salinas, Mexico, LIFE (Experience Jesus Christ, Intercede for conversion and consolidation, Disciple, Worship) Casa de Oraction, which began meeting: October 2022. Virtual meetings all year round, in 5 small groups, on Mondays, Wednesdays, and Fridays; Thursday ministry to women. This PAC is supported and sponsored by the "House of Prayer"/Casa de Oracion Church in Dallas Please remember in prayer the Ministerial & Leaders Team: Rev.Juana Cayalo (North/East TX District), Rev.Janett Zeballos & Rev.Elizabeth Peña (Volunteer missionaries arriving from Bolivia); Sister Alma Rosa Lara, Sister Juanita Vázquez (pastor in Sabinas) and Sister Leslie Mares. Social Projects include: Pastoral Counseling, 'Healing the Wounds of the Heart" workshops for adults & pre-teens, Backpack ministry to children. Sharing resources with the current Bethel Nazarene Church in Sabinas, & participating in activities of Monterray (Mexico) District. Currently has 52 converted people among Children, Youth and Adults. Long term vision: purchase a lot of land to build a church for this new congregation

Reporting Year	Membership	Total Average Worship Attendance	Baptisms	WEF Paid	P&B Paid	Edu / SNU Paid	District Mission	Shares Paid
2024	0	50	0	0	0	0	0	Ν

Living Hope

Organized: 1976

PASTOR David Carlson Start Date: 09/04

CHURCH PHONE (972) 937-4673 CHURCH ADDRESS 2420 Brown St. Waxahachie, TX 75156

CHURCH WEBSITE www.lhnaz.org

CHURCH MAILING ADDRESS



WEF 100% P&B 93% EDU 93% DIST 93%

TOTAL AVERAGE WORSHIP
ATTENDANCE

59

NEW NAZARENES

8

AVERAGE NDI ATTENDANCE

139

CHURCH INCOME

\$205,093.00

Please tell us how your church is now - or plans to bless your community by reaching out beyond the walls of your church: how are you interacting with your community?

No report submitted by time of publication.

Reporting Year	Membership	Total Average Worship Attendance	Baptisms	WEF Paid	P&B Paid	Edu / SNU Paid	District Mission	Shares Paid
2024	144	59	4	10693	4109	4109	10043	Ν

Lone Star Cowboy Church of Collin County

Organized: 2015

PASTOR Jeff Parson Start Date: 09/17

WEF


CHURCH PHONE (972) 763-5722 CHURCH ADDRESS 123 Cowboy Way Nevada, TX 75173

CHURCH WEBSITE lsccnevada.org

100%

P&B

CHURCH MAILING ADDRESS



100%

TOTAL AVERAGE WORSHIP

600

NEW NAZARENES

18

AVERAGE NDI ATTENDANCE

433

CHURCH INCOME

100% DIST

\$341,427.00

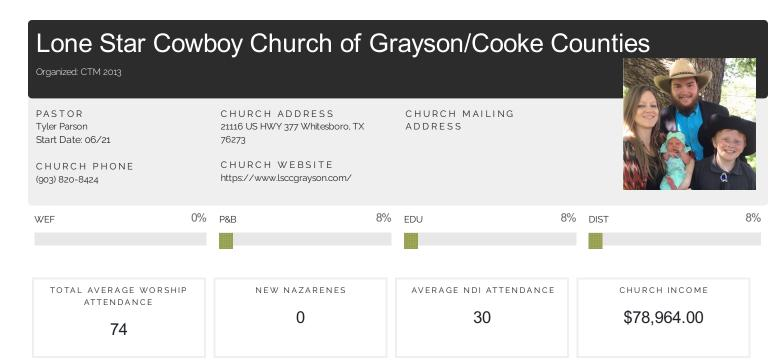
Please tell us how your church is now - or plans to bless your community by reaching out beyond the walls of your church: how are you interacting with your community?

100%

EDU

Lone Star Cowboy Church of Collin County is dedicated to being Christ in any way we can in our community. We have multiple events that encourages the people in our community to participate and be accepted through the love of Jesus that we share. We do so through our Extravaganza, VBS, Founders Day, Truck n Treat, Skeet shoots, various arena activities, live nativity, Cowboy Christmas Ball, and all our special services. We also support our school district in many ways. We have a team of volunteers that build wheelchair ramps and other necessities for those in need. We have a food pantry that is very well supported. We also have the city of Nevada leadership meeting held at our church. We also provide Christmas gifts to hundreds of needy children in our area. We are also looking to find new ways to provide, support, and encourage people in our community.

Reporting Year	Membership	Total Average Worship Attendance	Baptisms	WEF Paid	P&B Paid	Edu / SNU Paid	District Mission	Shares Paid
2024	407	600	14	17731	7280	7280	17795	Υ



Please tell us how your church is now - or plans to bless your community by reaching out beyond the walls of your church: how are you interacting with your community?

This past year we had our first VBS, which not only blessed our church with some growth in our children's department, but also we were able to start a youth group. Double Blessing! We have been involved in our community through partnership in the ministrial alliance by hosting events for the community of Whitesboro. Because our their faithness to LORD and the word their testimony, a couple from our congragation has started and continue to lead a Grief Share Ministry to create community for grieving folks and give Biblical wisdom in managing grief.

Reporting Year	Membership	Total Average Worship Attendance	Baptisms	WEF Paid	P&B Paid	Edu / SNU Paid	District Mission	Shares Paid
2024	0	74	1	0	151	151	368	N

Lone Star Cowboy Church of Hunt County

Organized: 2015

PASTOR Lane Verschoor Start Date: 08/11

CHURCH PHONE (469) 338-9393 $CHURCH\ ADDRESS$ 960 Lone Star Ranch Rd. Quinlan, TX

CHURCH WEBSITE

75474

CHURCH MAILING ADDRESS



WEF 0% P&B 0% EDU 0% DIST 0%

TOTAL AVERAGE WORSHIP
ATTENDANCE

20

NEW NAZARENES

3

AVERAGE NDI ATTENDANCE

20

CHURCH INCOME

\$37,791.00

Please tell us how your church is now - or plans to bless your community by reaching out beyond the walls of your church: how are you interacting with your community?

We are starting up two horsemanship programs that were having some success, and looking into a new horsemanship program that if we are able to start it, could have some better potentials for church growth. We are also anticipating a new residential development outreach into two new housing projects underway near us. The re-start horsemanship program was successful on a community level for a long time. It is an weekly class for mentally and physically challenged riders done in conjunction with a local dayhab. It is very popular and well attended, although at this time it has had no church growth outcome and only a \$5,000 grant income. The other re-start has had church attendance benefits and has brought a few people into the church with a weekly community horsemanship program. Both were suspended due to instructors return to work schedules. Another program is being planned that may be implemented with an outreach to local school kids.

Reporting Year	Membership	Total Average Worship Attendance	Baptisms	WEF Paid	P&B Paid	Edu / SNU Paid	District Mission	Shares Paid
2024	16	20	1	0	0	0	0	Ν

Lone Star Cowboy Church of Navarro County

Organized: 2015

PASTOR Charky Marquis Start Date: 10/10

CHURCH PHONE (903) 872-1670 CHURCH ADDRESS 4495 W Hwy 22 Corsicana, TX 75110 CHURCH MAILING ADDRESS PO BOX 313 Corsicana, TX 75151

CHURCH WEBSITE

www.lone star cowboy church of navarrocounty.com



78% 100% 100% DIST 100% WEF P&B EDU AVERAGE NDI ATTENDANCE CHURCH INCOME TOTAL AVERAGE WORSHIP NEW NAZARENES ATTENDANCE 39 87 \$294,712.00 293

Please tell us how your church is now - or plans to bless your community by reaching out beyond the walls of your church: how are you interacting with your community?

2023 has been a year of spiritual formation at Lone Star Cowboy Church of Navarro County! We have seen a real movement of the Lord in the Children, youth, and adults! Children and Youth camps provided dynamic worship enabling our kids to have their own authentic encounters with the Lord and drawing our teens closer together. Take America Back to God (A 5 church commitment to making a change) events. Responding Recovery Ministry meeting on Thursdays night at the church is facilitated by Pastor, Jerry Liversage, who has his doctorate in drug and alcohol recovery. Girl's Camp camp will use horses to help the girls understand God's love for them as they care for the horse. They will also focus on character building, community projects, building friendship's, and equine skill building. One minute Devotionals - Lone Star is doing 1 min devotions every week that is played on the local country station. Some of the topics of the devotions are; marriage/relationship formation, healthy thinking, and encourage the lost to find their peace in Jesus.

Reporting Year	Membership	Total Average Worship Attendance	Baptisms	WEF Paid	P&B Paid	Edu / SNU Paid	District Mission	Shares Paid
2024	332	293	10	12101	6338	6338	15491	Ν

Longview First

Organized: 1935

PASTOR Mark Hendrick Start Date: 11/15

WEF

CHURCH ADDRESS 2601 H G Mosley Pkwy, Longview, TX CHURCH MAILING ADDRESS

PO Box 10180 Longview TX 75608

CHURCH PHONE

CHURCH WEBSITE https://www.longviewnaz.org/

106% DIST

106%

TOTAL AVERAGE WORSHIP ATTENDANCE

100%

P&B

107

NEW NAZARENES

4

AVERAGE NDI ATTENDANCE

66

CHURCH INCOME

\$247,835.00

Please tell us how your church is now - or plans to bless your community by reaching out beyond the walls of your church: how are you interacting with your community?

106%

EDU

As we reflect on the past year and chart our course for the future, we want to focus on five areas: Outreach, Discipleship, Church Attendance, Stewardship, and Spiritual Maturity.

Reporting Year	Membership	Total Average Worship Attendance	Baptisms	WEF Paid	P&B Paid	Edu / SNU Paid	District Mission	Shares Paid
2024	104	107	5	12695	5520	5520	13492	Υ

Maranata

Organized: 1991

PASTOR Oscar Giovanni Monterroso Start Date: 05/20

CHURCH PHONE (972) 600-8253 CHURCH ADDRESS 2427 Finley Rd. Irving, TX 75062

CHURCH WEBSITE

CHURCH MAILING ADDRESS



WEF 124% P&B 107% EDU 107% DIST 107%

TOTAL AVERAGE WORSHIP ATTENDANCE

101

NEW NAZARENES

5

AVERAGE NDI ATTENDANCE

98

CHURCH INCOME

\$128,256.00

Please tell us how your church is now - or plans to bless your community by reaching out beyond the walls of your church: how are you interacting with your community?

Thank God, we have a Soccer Football Academy for children 4-15. Nearly twenty -five youngsters meet on Tuesdays afternoon to receive instruction and practice this sport. Also, for Third Time, We Are Going to have a Community Garage Sale on October, when the neighbors will use the parking lot of the church to sell their belongings.

Reporting Year	Membership	Total Average Worship Attendance	Baptisms	WEF Paid	P&B Paid	Edu / SNU Paid	District Mission	Shares Paid
2024	59	101	10	8140	2886	2886	7054	Υ

Marshall First

Organized: 1932

PASTOR Gary Crabtree Start Date: 01/19

WEF

CHURCH PHONE (903) 263-9528 CHURCH ADDRESS 907 Pocono Street Marshall, TX 75672

CHURCH WEBSITE

CHURCH MAILING ADDRESS



TOTAL AVERAGE WORSHIP

37%

P&B

30

NEW NAZARENES

6

AVERAGE NDI ATTENDANCE

0%

DIST

26

CHURCH INCOME

\$37,830.00

Please tell us how your church is now - or plans to bless your community by reaching out beyond the walls of your church: how are you interacting with your community?

0%

EDU

This has been a very rough year for MCC. We have had numerous setbacks and issues, however we continue to press on. We have joined the Chamber for Marshall, TX and that has been a blessing. We had roofing issues as it pertained to the steeple and that is now gone. We continue to have successful outreach events and opportunities at MCC and now we also have some new families that are engaged and wanting to reach out with us and our MCC family. Overall, we are doing what God desires for us now we will wait on Him and see what the future brings.

Reporting Year	Membership	Total Average Worship Attendance	Baptisms	WEF Paid	P&B Paid	Edu / SNU Paid	District Mission	Shares Paid
2024	19	30	0	759	0	0	0	Ν

Martins Chapel

Organized: 1918


PASTOR
David Baker
Start Date: 08/15

WEF

CHURCH PHONE (903) 842-4366 CHURCH ADDRESS 569 CR 4610 Troup, TX 75789

CHURCH WEBSITE

CHURCH MAILING ADDRESS



TOTAL AVERAGE WORSHIP

133%

P&B

attendance 207

NEW NAZARENES

2

AVERAGE NDI ATTENDANCE

95

CHURCH INCOME

100% DIST

\$232,589.00

Please tell us how your church is now - or plans to bless your community by reaching out beyond the walls of your church: how are you interacting with your community?

100%

EDU

Our "Elephants Are Real" church re-vision caused us to do things very intentionally. A strong focus on young families helped us develop "Middle Ground" a monthly fellowship for families with children. A new playground and fence now stands where the old one had become dangerous and an eyesore. It has become the calling card of the church. Parents and grandparents mingle near as children enjoy the playground with their friends before and after church. Bible Quizzing was a new ministry this year where we had six families with nine children attending the district quizzing. Three families have been supported by the Church who have successfully beaten life altering addictions and have been reunited with their children. A Women's Conference, "Reset Into Victory" gave us a boost this year with 58 in attendance. We had an all church Youth worship where 16 teens were baptised. A Sunday evening concert with DAMAC brought 250 youth from 5 churches. The altars were full, spilling into the gym.

Reporting Year	Membership	Total Average Worship Attendance	Baptisms	WEF Paid	P&B Paid	Edu / SNU Paid	District Mission	Shares Paid
2024	183	207	22	15644	4829	4829	11803	Υ

McKinney New Life

Organized: 1951

PASTOR Jack Powers Start Date: 07/05

CHURCH PHONE (469) 714-4620 CHURCH ADDRESS 1401 West Street McKinney, TX 75069

CHURCH WEBSITE www.mckinneynewlife.org

CHURCH MAILING ADDRESS POBOX187 McKinney, TX 75070



WEF 104% P&B 105% EDU 105% DIST 105%

TOTAL AVERAGE WORSHIP
ATTENDANCE

140

NEW NAZARENES

2

AVERAGE NDI ATTENDANCE

37

CHURCH INCOME

\$142,313.00

Please tell us how your church is now - or plans to bless your community by reaching out beyond the walls of your church: how are you interacting with your community?

NLC has been praying for a way to have our own "home" and at the end of 2023. God opened the doors. We are excited about what God will do for us and through us as we transition into a neighborhood with the Good News

Reporting Year	Membership	Total Average Worship Attendance	Baptisms	WEF Paid	P&B Paid	Edu / SNU Paid	District Mission	Shares Paid
2024	122	140	0	7709	3203	3203	7827	Υ

Mineola

Organized: 1947

PASTOR Randy Larpenteur Start Date: 05/14


WEF

CHURCH PHONE (903) 569-3057 CHURCH ADDRESS 503 N Line St, Mineola, TX 75773

CHURCH WEBSITE mineolanazarene.org

151% P&B

CHURCH MAILING ADDRESS PO Box 943 Mineola TX 75773



TOTAL AVERAGE WORSHIP
ATTENDANCE

52

NEW NAZARENES

average ndi attendance 29

CHURCH INCOME

116% DIST

\$70,527.00

Please tell us how your church is now - or plans to bless your community by reaching out beyond the walls of your church: how are you interacting with your community?

116% EDU

The Mineola Church is enjoying the presence and partnership of the Holy Spirit. Our worship services are filled with joy and love. We have baptized 10 people this year. We are reaching out to our community through a weekly food bank, and we are soliciting prayer needs from the patrons. We are also holding a weekly service for hungry/homeless people in Tyler providing food, clothing, music and a message of hope and transformation. We are joined by a few other Nazarene Churches, as well as people from other denominations. We are taking The Light of God to dark places! Our church is growing stronger as we strive to be the Hands and Feet of Jesus! It is exciting to be on the battle front!

Reporting Year	Membership	Total Average Worship Attendance	Baptisms	WEF Paid	P&B Paid	Edu / SNU Paid	District Mission	Shares Paid
2024	44	52	10	5012	1587	1587	3879	Υ

Mount Enterprise Organized: 1969 PASTOR Richard Emmert Start Date: October 2020 CHURCH PHONE (903) 822-3398 none

CHURCH ADDRESS County Road 3271, Mt. Enterprise, TX

CHURCH WEBSITE



80% WEF P&B 80% EDU 80% DIST

TOTAL AVERAGE WORSHIP ATTENDANCE

22

NEW NAZARENES

0

AVERAGE NDI ATTENDANCE

CHURCH MAILING

ADDRESS

20

CHURCH INCOME

\$11,733.00

Please tell us how your church is now - or plans to bless your community by reaching out beyond the walls of your church: how are you interacting with your community?

Mt. Enterprise Church is reaching out to the community in a variety of ways through the local 4H chapters, Girl Scouts, FFA, and other school related activities. Many of our congregation are involved in coaching, or helping coach little league baseball and other activities within the community. The church is planning a back to school cookout, Hanging of the Green program @ Christmas, and we always sponsor a sunrise service at Easter in which we always invite the community to all events and activities.

Reporting Year	Membership	Total Average Worship Attendance	Baptisms	WEF Paid	P&B Paid	Edu / SNU Paid	District Mission	Shares Paid
2024	15	22	1	0	201	201	491	Ν

Mount Pleasant Journey

Organized: 1949

PASTOR Shane & Kerrie Tatman Start Date:

CHURCH PHONE (903) 572-5562 CHURCH ADDRESS 2940 W. Ferguson Rd. Mt. Pleasant, TX

75455

CHURCH WEBSITE FB.com/MPJourneyNaz

CHURCH MAILING ADDRESS 4000 Mark Ln. Mt. Pleasant, TX 75455



WEF 108% P&B 105% EDU 105% DIST 106%

TOTAL AVERAGE WORSHIP
ATTENDANCE

48

NEW NAZARENES

3

AVERAGE NDI ATTENDANCE

33

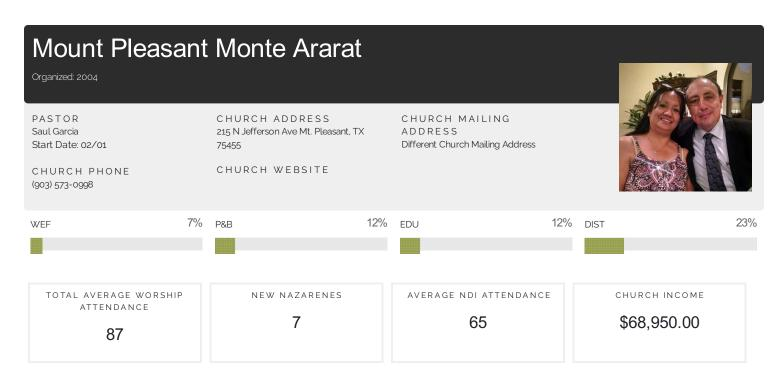
CHURCH INCOME

\$114,593.00

Please tell us how your church is now - or plans to bless your community by reaching out beyond the walls of your church: how are you interacting with your community?

We are currently walking the church through the Blessing Our Community Sermon series as a part of the half-million mobilization project. Our church has become very responsive and are beginning to be more intentional about their interactions with others. They are sharing stories of practical things they are doing to reach their neighbors. We are discovering together who our community target is and what needs we can reach in our community. We are looking for projects as a whole church to become involved in. We are scheduling rotating community block parties to meet families in the neighborhoods of our church members. We are also planning work projects at some of the homes of needy families in our community. As a church we are growing and learning how to look beyond our own walls.

Reporting Year	Membership	Total Average Worship Attendance	Baptisms	WEF Paid	P&B Paid	Edu / SNU Paid	District Mission	Shares Paid
2024	116	48	1	6453	2579	2578	6303	Υ



Please tell us how your church is now - or plans to bless your community by reaching out beyond the walls of your church: how are you interacting with your community?

No report received at time of Handbook publication.

Reporting Year	Membership	Total Average Worship Attendance	Baptisms	WEF Paid	P&B Paid	Edu / SNU Paid	District Mission	Shares Paid
2024	100	87	4	292	198	198	880	Ν

New Life of Paris

Organized: 1943

PASTOR Michael Suits Start Date: 12/21

CHURCH PHONE (615) 584-6070 CHURCH ADDRESS 110 N. Cedar Street Blossom, TX 75416

CHURCH WEBSITE

CHURCH MAILING ADDRESS 510 Bunker Street Paris, TX 75460



WEF 138% P&B 96% EDU 96% DIST 102%

TOTAL AVERAGE WORSHIP
ATTENDANCE

31

NEW NAZARENES

1

AVERAGE NDI ATTENDANCE

21

CHURCH INCOME

\$66,213.00

Please tell us how your church is now - or plans to bless your community by reaching out beyond the walls of your church: how are you interacting with your community?

Our church is moving forward. We began a ministry helping families in the Elementary School in Blossom. We provided warm clothes for students and bedding for a family after a fire. Our attendance is growing and hearts are being changed by the power of the Holy Spirit! We bought another parsonage and have the original one up for sale. We are starting a ministry for 55+..

Reporting Year	Membership	Total Average Worship Attendance	Baptisms	WEF Paid	P&B Paid	Edu / SNU Paid	District Mission	Shares Paid
2024	67	31	2	4657	1331	1331	3458	Ν

NewStart-Frisco

Organized: 1998

PASTOR Denise Crawford Start Date: 10/04

CHURCH PHONE (214) 282-5576 CHURCH ADDRESS 10141 N. County Rd. Frisco, Tx 75033

CHURCH WEBSITE www.newstart-frisco.com

CHURCH MAILING ADDRESS



WEF 100% P&B 94% EDU 105% DIST 106%

TOTAL AVERAGE WORSHIP
ATTENDANCE

36

NEW NAZARENES

7

AVERAGE NDI ATTENDANCE

88

CHURCH INCOME

\$48,991.00

Please tell us how your church is now - or plans to bless your community by reaching out beyond the walls of your church: how are you interacting with your community?

During the pandemic, we shortened the music section of our worship service and added in a conversational piece that would lead into the sermon. We felt like this was allowing us to connect with each other more than facing a screen and singing. This has worked so well, we have continued it in our time of worship post pandemic. God is blessing our time together and deepening our relationships with each other and Him.

Reporting Year	Membership	Total Average Worship Attendance	Baptisms	WEF Paid	P&B Paid	Edu / SNU Paid	District Mission	Shares Paid
2024	56	36	0	2555	989	1103	2724	Ν

Nexus Commur	nity		
PASTOR Brian Clark Start Date: 04/24 CHURCH PHONE NA	CHURCH ADDRESS 9550 Forest Lane #501 (Building 5) Dallas, TX 75243 CHURCH WEBSITE https://www.facebook.com/nexusdallas	CHURCH MAILING ADDRESS PO BOX 700364 Dallas, TX 75370	
WEF 105%	P&B 105%	EDU 105%	DIST 105%
total average worship attendance	NEW NAZARENES	average ndi attendance 27	\$82,134.00

Please tell us how your church is now - or plans to bless your community by reaching out beyond the walls of your church: how are you interacting with your community?

For almost a decade and a half, the Lord has blessed the ministry of Nexus Community. Our people have lived and worshiped as neighbors to the poor living near Forest and Audelia in northeast Dallas. At times, the Lord has called us to be a haven for neighborhood children and, at others, a waystation for immigrants from Afghanistan and Iran. Our worship services sometimes resounded with children's laughter and, at others, Farsi praise music. We walked alongside people struggling to make ends meet, providing vehicle and rental assistance, furniture, ESL education, groceries, diapers and wipes, and more. Although our congregation recognizes that our ministry nears an end, we look forward in hope with all of Christ's church to our true and final end, entrusting the souls the Lord placed in our midst over the years to his loving care.

Reporting Year	Membership	Total Average Worship Attendance	Baptisms	WEF Paid	P&B Paid	Edu / SNU Paid	District Mission	Shares Paid
2024	21	32	1	4520	1849	1849	4517	Υ

North Dallas

Organized: 1940

PASTOR Jim Henvey Start Date: 03/99

WEF

CHURCH PHONE (214) 651-3027 CHURCH ADDRESS 10303 Webb Chapel Rd. Dallas, TX 75229

CHURCH WEBSITE

110% P&B

CHURCH MAILING ADDRESS

111%

TOTAL AVERAGE WORSHIP ATTENDANCE

45

NEW NAZARENES

1

AVERAGE NDI ATTENDANCE

45

CHURCH INCOME

111% DIST

\$108,781.00

Please tell us how your church is now - or plans to bless your community by reaching out beyond the walls of your church: how are you interacting with your community?

111% EDU

North Dallas Church of the Nazarene We were blessed to: Host a Health Fair for our community Fund a Summer long VBS in the Philippines Support Gideon International with a matching offering drive Scholarshiped eight new worshipers to the Campmeeting at Scottsville We are living in the 'immeasurably more!

Reporting Year	Membership	Total Average Worship Attendance	Baptisms	WEF Paid	P&B Paid	Edu / SNU Paid	District Mission	Shares Paid
2024	106	45	3	6000	2475	2475	6050	Υ

North Dallas Connections


Organized: CTM 2010

PASTOR Jason Potnick Start Date: 05/10

CHURCH PHONE (214) 862-7871 CHURCH ADDRESS 1601 Richland Dr. Richardson, TX 75081

CHURCH WEBSITE

CHURCH MAILING ADDRESS



WEF 100% P&B 100% EDU 231% DIST 231%

TOTAL AVERAGE WORSHIP
ATTENDANCE

8

NEW NAZARENES

0

AVERAGE NDI ATTENDANCE

10

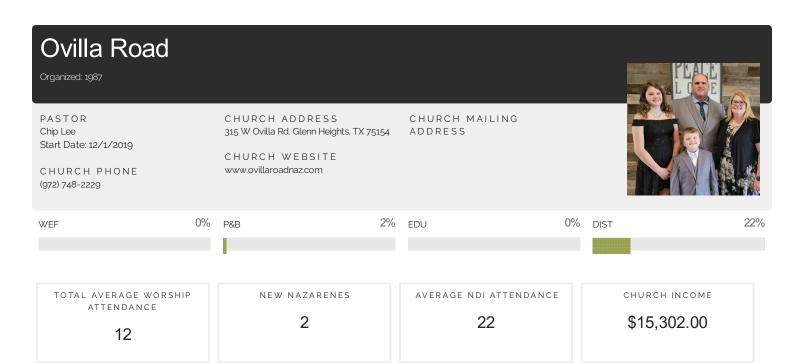
CHURCH INCOME

\$16,230.00

Please tell us how your church is now - or plans to bless your community by reaching out beyond the walls of your church: how are you interacting with your community?

No report received at time of Handbook publication.

Reporting Year	Membership	Total Average Worship Attendance	Baptisms	WEF Paid	P&B Paid	Edu / SNU Paid	District Mission	Shares Paid
2024	2	8	0	1500	957	506	1238	Υ



Please tell us how your church is now - or plans to bless your community by reaching out beyond the walls of your church: how are you interacting with your community?

Our mission at Ovilla Road is to Do Life Together. We strive to be a place of gospel community where we can encourage one another and allow God to use us in the life of others as well. Even though we are a small church we aim to make a big impact in our community. We had a booth set up at our annual back to school bash this past school year which allowed us to pray for, encourage, and connect with students and their parents. Handing out over 250 life books and Jesus Film DVDs to families. During this time we were also able to provide the snacks and breakfast items to returning teachers at Red Oak Middle School. In February we became a host site for a pop up food pantry and have helped provide food for 40-50 families each month. This has also given up opportunities to pray for families while they are here and show that we love and care for our community. Our revamped daycare under new leadership has been a blessing to our community. The new atmosphere, attitude, and commitment has our community right in the crosshairs of everything we do at Ovilla Road Church of the Nazarene. We have more community driven and inspired plans in the future that we are looking forward to seeing how God is going to bless the community with

Reporting Year	Membership	Total Average Worship Attendance	Baptisms	WEF Paid	P&B Paid	Edu / SNU Paid	District Mission	Shares Paid
2024	97	12	0	0	10	0	186	Ν

Palestine

Organized: 1950

PASTOR Don Gardner Start Date: 4/22

CHURCH ADDRESS 1850 E Highway 84 E Palestine, Texas 75801

CHURCH MAILING ADDRESS



CHURCH PHONE

(615) 512-8079

CHURCH WEBSITE

104% 100% P&B 100% EDU 100% DIST WEF

TOTAL AVERAGE WORSHIP ATTENDANCE

25

NEW NAZARENES

7

AVERAGE NDI ATTENDANCE

28

CHURCH INCOME

\$73,068.00

Please tell us how your church is now - or plans to bless your community by reaching out beyond the walls of your church: how are you interacting with your community?

We are partnering with other pastors in the community to create community events that draw churched people into community and interaction with non-churched people. we also had a garage sale and picnic on the grounds which drew several unchurched people. VBS helped us reach into the community.

Reporting Year	Membership	Total Average Worship Attendance	Baptisms	WEF Paid	P&B Paid	Edu / SNU Paid	District Mission	Shares Paid
2024	47	25	1	3900	1524	1524	3725	Υ

Pittsburg

Organized: 1931

PASTOR James Philen Start Date: 10/23

CHURCH PHONE 3186462014 CHURCH ADDRESS 350 CR 2110 Pittsburg, TX 75686

CHURCH WEBSITE facebook.com/Pittsburgnazarene

CHURCH MAILING ADDRESS



WEF 110% P&B 100% EDU 105% DIST 108%

TOTAL AVERAGE WORSHIP
ATTENDANCE

19

NEW NAZARENES

2

AVERAGE NDI ATTENDANCE

19

CHURCH INCOME

\$49,157.00

Please tell us how your church is now - or plans to bless your community by reaching out beyond the walls of your church: how are you interacting with your community?

Tracey and I have been here since October 22nd. We immediately felt Holy Spirit when we visited and once we arrived. To say this has been a challenge thus far would be an understatement. Our first Sunday after my installation i believe there were 8 people with us that morning, it remained that way for a while. But with support from our core group and diligence we are slowly beginning to reap a harvest. We have 2 new members joining the church and several others interested. Praise God for His faithfulness to those wo are faithful to Him. In the coming weeks I will be meeting with the new board and discussing some ministry opportunities with them and am praying that we can begin some outreach projects soon. We have been blessed but we know God is in control and is not done here yet. I would like to thank you and the district staff for your support and guidance we are truly blessed to be a part of this family. Pastor James Philen

Reporting Year	Membership	Total Average Worship Attendance	Baptisms	WEF Paid	P&B Paid	Edu / SNU Paid	District Mission	Shares Paid
2024	53	19	0	2822	1047	1103	2752	Υ

Pottsboro New Start

Organized: CTM

PASTOR Daniel Turner Start Date: 02/2003

CHURCH PHONE (903) 814-8870 CHURCH ADDRESS 2806 Windsor Dr. Sherman, TX 75092

CHURCH WEBSITE

CHURCH MAILING ADDRESS PO BOX 1202 Sherman, TX 75091



WEF 115% P&B 100% EDU 100% DIST 100%

TOTAL AVERAGE WORSHIP
ATTENDANCE

8

NEW NAZARENES

0

AVERAGE NDI ATTENDANCE

0

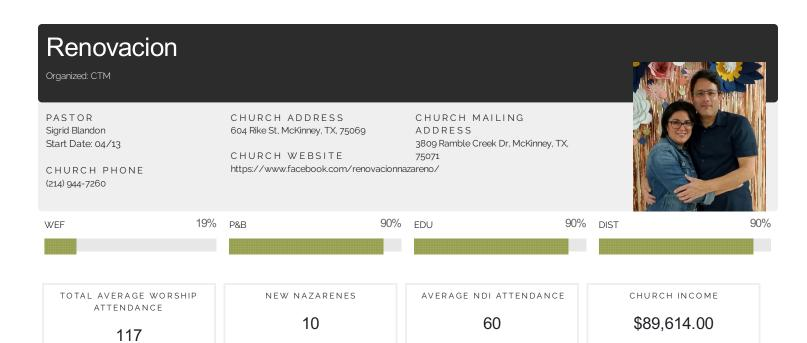
CHURCH INCOME

\$9,540.00

Please tell us how your church is now - or plans to bless your community by reaching out beyond the walls of your church: how are you interacting with your community?

Our mission statement of "Being Christ's Ambassadors to Our World" continues to guide our ministries within the Texoma region. We have focused our efforts and attention on two primary fronts. First are those business leaders and entrepreneurs within the community who are seeking to model Christlike leadership in their companies and corporations. And then also, conduct business in a manner which will glorify and honor God. Secondly, we continue to focus on welfare and well-being of single working mothers within our community. Operating mostly behind the scenes and in conjunction with the local utility companies we provide assistance to those mom's doing their best to tend to the needs of their family, yet struggling to make ends meet due to unforeseen circumstances. While these single mom's are unaware to the entity, they realize that God is the One who is watching over them and providing for them. This is intentional living and serving outside the walls as "Christ's ambassadors".

Reporting Year	Membership	Total Average Worship Attendance	Baptisms	WEF Paid	P&B Paid	Edu / SNU Paid	District Mission	Shares Paid
2024	0	8	1	540	192	192	468	Υ



Please tell us how your church is now - or plans to bless your community by reaching out beyond the walls of your church: how are you interacting with your community?

No report received at time of Handbook publication.

Reporting Year	Membership	Total Average Worship Attendance	Baptisms	WEF Paid	P&B Paid	Edu / SNU Paid	District Mission	Shares Paid
2024	48	117	0	963	1803	1803	4398	Ν

PASTOR
Felix Torres
Start Date: 10/21

CHURCH PHONE
N/A

CHURCH WEBSITE
N/A

CHURCH WEBSITE

104% EDU

TOTAL AVERAGE WORSHIP

WEF

147

NEW NAZARENES

3

AVERAGE NDI ATTENDANCE

41

CHURCH INCOME

104%

104% DIST

\$58,555.00

Please tell us how your church is now - or plans to bless your community by reaching out beyond the walls of your church: how are you interacting with your community?

No report received at time of Handbook publication.

97% P&B

Reporting Year	Membership	Total Average Worship Attendance	Baptisms	WEF Paid	P&B Paid	Edu / SNU Paid	District Mission	Shares Paid
2024	65	147	0	2977	1302	1302	3183	N

Richardson Organized: 1959

PASTOR Chris Galloway Start Date: 01/13

WEF

CHURCH PHONE (217) 570-5600 CHURCH ADDRESS 2101 E. Renner Rd. Richardson, TX 75082

CHURCH WEBSITE www.yourchurch.org

CHURCH MAILING ADDRESS



100%

TOTAL AVERAGE WORSHIP
ATTENDANCE

103%

P&B

425

NEW NAZARENES

3

AVERAGE NDI ATTENDANCE

175

CHURCH INCOME

100% DIST

\$1,257,306.00

Please tell us how your church is now - or plans to bless your community by reaching out beyond the walls of your church: how are you interacting with your community?

100%

EDU

We regularly pray for a d interact with the apartments and businesses near our church.

Reporting Year	Membership	Total Average Worship Attendance	Baptisms	WEF Paid	P&B Paid	Edu / SNU Paid	District Mission	Shares Paid
2024	372	425	5	67100	26483	26483	64735	Υ

Round Up Cowboy

Organized: 2015

PASTOR John Spencer Start Date: 06/20 CHURCH ADDRESS P.O. Box 152 7352 TX 78 Farmersville, TX

CHURCH WEBSITE

ADDRESS

CHURCH MAILING

CHURCH PHONE (972) 800-3819

rucc.org

100% 105% WEF P&B 105% EDU 105% DIST

TOTAL AVERAGE WORSHIP ATTENDANCE

234

NEW NAZARENES

6

AVERAGE NDI ATTENDANCE

250

CHURCH INCOME

\$126,383.00

Please tell us how your church is now - or plans to bless your community by reaching out beyond the walls of your church: how are you interacting with your community?

RUCC is constantly reviewing ways to improve seekers experiencing God as they come through our front door. However, RUCC realizes that we can have a huge impact on people seeking to come in through our BACK DOOR. The arena is the BACK DOOR to RUCC which allows for the attraction of more people on property to experience rubbing elbows with RUCC members. This is a very non-threatening avenue by which new seekers get a taste and view of who we are as individuals in an environment that exposes them to a very "even floor" rather than in the church building where people can feel inferior, unaccepted and unprepared. RUCC is working toward improving our arena with an outdoor cooking area, covered seating for picnics and functions in the arena area. RUCC is working toward having the entire arena covered to allow for more activities unhampered by uncooperative weather. RUCC has also allowed an individual to place a firework's stand on property to aid in attracting people to RUCC.

Reporting Year	Membership	Total Average Worship Attendance	Baptisms	WEF Paid	P&B Paid	Edu / SNU Paid	District Mission	Shares Paid
2024	120	234	6	6623	2844	2844	6951	Υ

Soul Flight Ministry

Organized: CTM 2019

PASTOR Marty Hill Start Date: 9/19

214-344-0292

WEF

CHURCH PHONE

CHURCH ADDRESS 713 Escapade Ct., Midlothian, TX, 76065

CHURCH WEBSITE

P&B

CHURCH MAILING ADDRESS P.O. Box 763745, Dallas, TX, 75376



0%

EDU

0%

TOTAL AVERAGE WORSHIP
ATTENDANCE

0

NEW NAZARENES

0

AVERAGE NDI ATTENDANCE

0

CHURCH INCOME

DIST

\$0.00

Please tell us how your church is now - or plans to bless your community by reaching out beyond the walls of your church: how are you interacting with your community?

who struggle with chemical dependency, domestic violence, homelessness, and emotional/psychological disorders (dual-diagnosis). Our educational, structured, and safe environment enables growth within the spirit, mind, and body by incorporating: -Pastoral recovery/discipleship counseling -Christian based peer mentoring -Biblical curriculum with a specific focus on "Covenants" and their relation to freedom and slavery. Emphasis is also placed on the New Testament concept of God's "Agape" love, and it's supreme place within our hearts for ultimate purpose and satisfaction (Matt. 22:36-40, 1 John 4:8). -Mandatory church attendance on Sundays -Christ-centric 12 Step group meetings and individual study

Reporting Year	Membership	Total Average Worship Attendance	Baptisms	WEF Paid	P&B Paid	Edu / SNU Paid	District Mission	Shares Paid
2024	0	0	0	0	0	0	0	Ν

Sulphur Springs

Organized: 1924

PASTOR Gwendolyn Williams Start Date: 05/22 CHURCH ADDRESS 1300 S League Street Sulphur Springs,

ADDRESS

CHURCH MAILING



0%

CHURCH PHONE

(903) 885-4725

CHURCH WEBSITE

WEF

0%

P&B

EDU 0% DIST

TOTAL AVERAGE WORSHIP
ATTENDANCE

43

NEW NAZARENES

0

AVERAGE NDI ATTENDANCE

42

CHURCH INCOME

\$74,694.00

Please tell us how your church is now - or plans to bless your community by reaching out beyond the walls of your church: how are you interacting with your community?

0%

This year we celebrate our 100th anniversary. We are organizing special events for each month and advertizing on the local radio station to invite the public to our events. There is not much interacting within the community at this time, however, these events are opening the eyes of the congregation to the need outside the walls.

Reporting Year	Membership	Total Average Worship Attendance	Baptisms	WEF Paid	P&B Paid	Edu / SNU Paid	District Mission	Shares Paid
2024	45	43	0	29	17	17	41	Ν

Texarkana First

Organized: 1909

PASTOR Paul Davis Start Date: 10/22

CHURCH PHONE (430) 275-1610 CHURCH ADDRESS 6241 Saint Michael Drive Texarkana, Texas 75503

CHURCH WEBSITE www.netxnaz.net

CHURCH MAILING ADDRESS PO Box 6470 Texarkana TX 75505



WEF 118% P&B 91% EDU 105% DIST 107%

TOTAL AVERAGE WORSHIP
ATTENDANCE

125

NEW NAZARENES

0

AVERAGE NDI ATTENDANCE

65

CHURCH INCOME

\$248,892.00

Please tell us how your church is now - or plans to bless your community by reaching out beyond the walls of your church: how are you interacting with your community?

Texarkana First is looking forward to working were God is working in our community. We have been reaching the community around the church by having annual trunk or treat events and Easter car hope events. We have had some positive reactions from people in our community who are so thankful that we share the resurrection story with their family and give then a safe environment to bring their kids. It feels our hearts with joy to see the hope we are providing to our surrounding community. We are planting seeds that we pray will one day sprout and become a child of the living King. Several people in our congregation volunteer at non-profits in the community. We are praying that God will give us the vision to further His kingdom in the community around Texarkana First. God is doing some great things in the community and we want to be a part in what God is doing. Praise be to God and our Lord and Savior Jesus Christ!

	Reporting Year	Membership	Total Average Worship Attendance	Baptisms	WEF Paid	P&B Paid	Edu / SNU Paid	District Mission	Shares Paid
2	2024	401	125	1	15130	4762	5503	13742	Ν

The Assembly of Saints

Organized:

WEF

PASTOR Thomas Bonkandja Start Date: June 2023

CHURCH PHONE (469) 616-4933 CHURCH ADDRESS 2427 Finley, Irving TX 75062

CHURCH WEBSITE www.netxnaz.net

P&B

ADDRESS

EDU

CHURCH MAILING



0%

TOTAL AVERAGE WORSHIP

30

NEW NAZARENES

0

AVERAGE NDI ATTENDANCE

27

CHURCH INCOME

DIST

\$0.00

Please tell us how your church is now - or plans to bless your community by reaching out beyond the walls of your church: how are you interacting with your community?

0%

The N/E Texas district is pleased to support this Parent Affiliated Congregation reaching out to the Congolese - American community. This church plant is one of the few French-speaking Christian congregations in the Dallas Metroplex. We envision this fellowship becoming a thriving church home where Congolese Christians can carry out the Great Commission to the growing Congolese and mid-African community in the Dallas metroplex. We believe God wants the next generation of these families to be equipped for life-long discipleship and ministry.

Reporting Year	Membership	Total Average Worship Attendance	Baptisms	WEF Paid	P&B Paid	Edu / SNU Paid	District Mission	Shares Paid
2024	0	30	0	0	0	0	0	Ν

The Haven

Organized: 1949

PASTOR Ron Adams Start Date: 12/19

CHURCH PHONE (972) 262-7192 CHURCH ADDRESS 1513 S. Belt Line Road Grand Prairie, TX 75051

CHURCH WEBSITE www.thehavengp@org

CHURCH MAILING ADDRESS PO BOX 531594 Grand Prairie, TX 75053



WEF 112%

12% P&B

100%

EDU

100%

DIST

100%

TOTAL AVERAGE WORSHIP
ATTENDANCE

217

NEW NAZARENES

12

AVERAGE NDI ATTENDANCE

159

CHURCH INCOME

\$191,286.00

Please tell us how your church is now - or plans to bless your community by reaching out beyond the walls of your church: how are you interacting with your community?

It is amazing to see how God moves in His church. We continue to thrive in what He does through the many ministries here. Volunteers from outside the church that help with the food pantry, and the many families that are touched through that ministry. It is great to be part of a church where so many folks are willing to work and not just attend. I find myself humbled each week as I stand before such a great group of people to share the word of God.

Reporting Year	Membership	Total Average Worship Attendance	Baptisms	WEF Paid	P&B Paid	Edu / SNU Paid	District Mission	Shares Paid
2024	282	217	0	10758	3916	3916	9573	Υ

The Shepherds House

Organized: 1952

PASTOR Randall Harrell Start Date: June 4. 2023

CHURCH PHONE (972) 723-9922 CHURCH ADDRESS 3221 Mockingbird Ln. Midlothian, TX

CHURCH WEBSITE shepherdshousechurch.org

CHURCH MAILING ADDRESS

WEF 102% P&B 120% EDU 120% DIST 120%

TOTAL AVERAGE WORSHIP ATTENDANCE

54

NEW NAZARENES

4

AVERAGE NDI ATTENDANCE

28

CHURCH INCOME

\$194,779.00

Please tell us how your church is now - or plans to bless your community by reaching out beyond the walls of your church: how are you interacting with your community?

Our church definitely has a heart and a desire to bless our community. We have reached out to two local schools with different support avenues. Food Distribution with a partnership with Manna House. We have worked to bless families both within our congregation and outside our congregation with support through financial assistance, wedding and funeral services and hospital calls. We are seeking ways that we can expand our efforts with community outreach events and personal connections to bless and minister to individuals and families.

Reporting Year	Membership	Total Average Worship Attendance	Baptisms	WEF Paid	P&B Paid	Edu / SNU Paid	District Mission	Shares Paid
2024	39	54	0	9317	4493	4493	10982	Υ

Vida a Las Naciones

Organized: 2000

PASTOR Arnoldo Toj Start Date: 05/02 CHURCH ADDRESS 516 N. Ross Ave. CHURCH MAILING ADDRESS



CHURCH PHONE

(903) 312-5120

CHURCH WEBSITE

netxnaz.net

WEF 0% P&B 108% EDU 108% DIST 108%

TOTAL AVERAGE WORSHIP
ATTENDANCE

43

NEW NAZARENES

0

AVERAGE NDI ATTENDANCE

28

CHURCH INCOME

\$11,523.00

Please tell us how your church is now - or plans to bless your community by reaching out beyond the walls of your church: how are you interacting with your community?

Our Nazarene congregation in Tyler, TX, every year we have great challenges. But God has always been faithful and we never tire of preaching the message of Jesus and a holy life before God.

Reporting Year	Membership	Total Average Worship Attendance	Baptisms	WEF Paid	P&B Paid	Edu / SNU Paid	District Mission	Shares Paid
2024	25	43	0	0	281	281	685	Ν

Whispering Pines

Organized: 1982

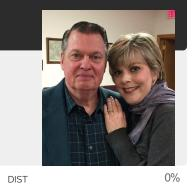
PASTOR Jeff Karlson Start Date: 12/05

WEF

CHURCH PHONE (903) 363-8338 CHURCH ADDRESS 170 CR 3811 Hawkins, TX 75765

CHURCH WEBSITE https://whisperingpineschurch.org/

CHURCH MAILING ADDRESS



TOTAL AVERAGE WORSHIP
ATTENDANCE

9

NEW NAZARENES

0

AVERAGE NDI ATTENDANCE

0%

10

CHURCH INCOME

\$5,200.00

Please tell us how your church is now - or plans to bless your community by reaching out beyond the walls of your church: how are you interacting with your community?

0%

EDU

No report received at time of Handbook publication.

0%

P&B

Reporting Year	Membership	Total Average Worship Attendance	Baptisms	WEF Paid	P&B Paid	Edu / SNU Paid	District Mission	Shares Paid
2024	21	9	0	0	0	0	0	Ν



"THIS, THEN, IS HOW YOU SHOULD PRAY:

OUR FATHER IN HEAVEN, HALLOWED BE YOUR NAME,
YOUR KINGDOM COME, YOUR WILL BE DONE,
ON EARTH AS IT IS IN HEAVEN. GIVE US TODAY OUR DAILY BREAD.
AND FORGIVE US OUR DEBTS, AS WE ALSO HAVE FORGIVEN OUR DEBTORS.
AND LEAD US NOT INTO TEMPTATION, BUT DELIVER
US FROM THE EVIL ONE."

MATTHEW 6:9-13